WYOMING'S EQUALITY PROFILE

Quick Facts About Wyoming

Percent of Adults (18+) Who are LGBTQ 3.3%

Gallup/Williams 2019

Total LGBTQ Population (13+)

18,000

Williams 2020

Percent of Workforce That is LGBTQ

3%

Census 2018; Williams 2020

Total LGBTQ Workers

10,000


Williams 2020

Percent of LGBTQ Adults (25+) Raising Children

28%

Gallup/Williams 2019

Wyoming's LGBTQ Policy Tally









MAP's "LGBTQ Policy Tally" examines each state's LGBTQ policy climate, as measured by over 35 pro- or anti-LGBTQ laws and policies. These laws are grouped into seven major categories: relationship and parental recognition; non-discrimination; religious exemptions; LGBTQ youth; healthcare; criminal justice; and the ability for transgender people to correct name and gender markers on identity documents. See the state's full profile for more detailed information.

Scores as of 05/18/2024. For full state profile, visit: https://www.lgbtmap.org/equality_maps/profile_state/WY

Recommended citation: Movement Advancement Project. 2024. "State Equality Profile: Wyoming." https://www.lgbtmap.org/equality_maps/profile_state/WY. Accessed May 18, 2024.

Wyoming's LGBTQ Laws and Policies

Click on each issue for more information and to see where the state fits into the national landscape.

KEY



Indicates local laws or policies and/or partial law

Enumeration not applicable

| Relationship and Parental Recognition | Sexual Orier | ntation | Gender Id e | entity |
|---|--------------|----------------|-------------|--------|
| Relationship and Parental Recognition | Law Exists? | Tally | Law Exists? | Tally |
| As a result of the 2015 U.S. Supreme Court decision in Obergefell, same-sex couples can marry nationwide and states must extend all the rights and benefits of marriage to same-sex couples. As a result, the following benefits are available to all married same-sex couples on the same basis they are available to married different-sex couples: Marriage for Same-Sex Couples Medical Decision-Making Authority for Married Same-Sex Couples Stepparent Adoption for Married Same-Sex Couples Joint Adoption for Married Same-Sex Couples | > | 1/1 | _ | - |
| Second-Parent Adoption for Unmarried Couples | 8 | 0/1 | _ | _ |
| Confirmatory Adoption | 8 | 0/1 | _ | _ |
| Voluntary Acknowledgement of Parentage (VAP) | 8 | 0/1 | - | - |
| Family Services Nondiscrimination Laws Adoption Nondiscrimination Protections for LGBTQ Parents Foster Care Nondiscrimination Protections for LGBTQ Parents | | 0/0.5 | x | 0/0.5 |
| Recognition for Parents Using Assisted Reproduction | Ø | 1/1 | _ | - |
| State Family Leave Laws LGBTQ-Inclusive Definitions of Spouse/Partner LGBTQ-Inclusive Definitions of Children/Parents | 8 | 0/0.5 0/0.5 | _ | |
| Subtotal | 2/7 | | 0/1 | |
| Relationship and Parental Recognition Total | | 2 | /8 | |

| State Nondiscrimination Laws | Sexual Orier | ntation | Gender Ide | entity | | | | |
|--|----------------------------|---------|-----------------------|--------|--|--|--|--|
| State Nondiscrimination Laws | Law Exists? | Tally | Law Exists? | Tally | | | | |
| As a result of a June 2020 U.S. Supreme Court ruling, people in all states can seek recourse for employment discrimination based on sexual orientation and gender identity through the federal Equal Employment Opportunity Commission and federal courts. | | | | | | | | |
| Employment Nondiscrimination Laws* | 8 | 0/1 | 8 | 0/1 | | | | |
| Housing Nondiscrimination Laws* | × | 0/1 | 8 | 0/1 | | | | |
| ublic Accommodations Nondiscrimination Laws* | | 0/1 | 8 | 0/1 | | | | |
| Credit and Lending Nondiscrimination Laws | 8 | 0/1 | 8 | 0/1 | | | | |
| Nondiscrimination Policies for State Employees | 8 | 0/0.5 | 8 | 0/0.5 | | | | |
| Negative Law: State Bans Cities and Counties from Passing Nondiscrimination Laws | No Negative 0/-1 Law | | No Negative Law | 0/-1 | | | | |
| Negative Law: State Bans Transgender People From Using Bathrooms or Facilities Consistent With Their Gender Identity In Government-Owned Buildings | | | No Negative Law | 0/-1 | | | | |
| Negative Law: State Explicitly Defines "Sex" Throughout State Law To Exclude Transgender People | | | No Negative Law | 0/-1 | | | | |
| Subtotal | 0/4.5 | | 0/4.5 | | | | | |
| Nondiscrimination Total | | 0. | /9 | | | | | |

 * If state lacks statewide law, tally looks at local Nondiscrimination ordinances in employment, housing, \underline{and} public accommodations and provides partial points based on percent of LGBTQ population covered by local laws.

| Deliair or Franchisco Laure | Sexual Orienta | tion | Gender Identity | | |
|---|------------------------|----------------------|-----------------|--------|--|
| Religious Exemption Laws | Law Exists? | Tally | Law Exists? | Tally | |
| Negative Law: Broad "RFRA" or Religious Exemption Law | No Negative Law | 0/-0.5 | No Negative Law | 0/-0.5 | |
| Negative Law: Targeted Religious Exemption for Child Welfare Services | No Negative Law | 0/-1 | No Negative Law | 0/-1 | |
| Negative Law: Targeted Religious Exemption for Medical Professionals | No Negative Law | 0/-1 No Negative Law | | 0/-1 | |
| Negative Law: Targeted Wedding Services | | | | | |
| Private Wedding Services | No Negative Law 0/-0.5 | | _ | _ | |
| State and Local Officials Providing Marriage Licenses | No Negative Law | 0/-0.5 | _ | _ | |
| Subtotal | 0/-3.5 | 0/-3.5 | | | |
| Religious Exemption Laws Total 0/-6 | | | | | |

| LGBTQ Youth Laws and Policies | | tation | Gender Ide | ntity |
|---|-----------------------|------------|-----------------------|-------|
| LGBTQ Youth Laws and Policies | Law Exists? | Tally | Law Exists? | Tally |
| Nondiscrimination Laws and Policies Covering LGBTQ Students | * | 0/1 | 8 | 0/1 |
| Anti-Bullying Laws and Policies Covering LGBTQ Students | 8 | 0/1 | 8 | 0/1 |
| Negative Law: Laws Banning Local Schools and Districts from Passing LGBTQ Nondiscrimination and/or Anti-Bullying Policies | No Negative Law | 0/-1 | No Negative Law | 0/-1 |
| State Curricular Standards Required to Be LGBTQ-Inclusive | × | 0/1 | 8 | 0/1 |
| Negative Law: "Don't Say Gay" Law Barring or Explicitly Restricting Educators From Discussing LGBTQ People or Issues in Schools | No Negative Law | 0/-1 | No Negative Law | 0/-1 |
| Negative Law: State Law Requires Parental Notification of LGBTQ-Inclusive Curricula and Allows Parents to Opt Children Out | NEGATIVE LAW | -1/-1 | NEGATIVE LAW | -1/-1 |
| Negative Law: State Law Restricts Discussions of "Homosexuality" in Specific School Subjects | No Negative Law | 0/- 0.5 | - | - |
| Negative Law: State Law Prevents Transgender Students from Participating in Sports Consistent With Their Gender Identity | - | - | NEGATIVE LAW | -1/-1 |
| Negative Law: State Law Prevents Transgender Students from Using School Facilities Consistent With Their Gender Identity | ı | ı | No Negative Law | 0/-1 |
| Negative Law: Forced Outing of Transgender Youth in Schools | ı | ı | No Negative Law | 0/-1 |
| Conversion Therapy Ban Covering LGBTQ Youth | * | 0/1 | 8 | 0/1 |
| Protections for LGBTQ Youth in the Child Welfare System | ② | 1/1 | 8 | 0/1 |
| Subtotal | 0/5 | | -2/5 | |
| LGBTQ Youth Laws Total | | -2/ | 10 | |



| Healthcare Laws and Policies | | ntation | Gender Identity | | |
|---|-------------|------------|-----------------|-------|--|
| nealthcare Laws and Policies | Law Exists? | Tally | Law Exists? | Tally | |
| Private Health Insurance Nondiscrimination Laws | 8 | 0/1 | * | 0/1 | |
| Negative Law: Ban on Best Practice Medical Care for Transgender Youth | _ | _ | NEGATIVE LAW | -1/-1 | |
| "Shield" Laws Protecting Access to Transgender Health Care | _ | _ | * | 0/1 | |
| Health Insurance Providers Banned from Excluding Coverage for Transgender-Specific Care | _ | _ | 8 | 0/1 | |
| State Medicaid Policy Related to Coverage for Transgender People | _ | _ | × | 0/1 | |
| Transgender Inclusive Health Benefits for State Employees | _ | _ | × | 0/0.5 | |
| Data Collection | | | | | |
| LGBTQ Adults | 8 | 0/0.5 | 8 | 0/0.5 | |
| LGBTQ Youth | 8 | 0/0.5 | × | 0/0.5 | |
| Subtotal | 0/2 |)/2 -1/5.5 | | | |
| Healthcare Total | -1/7.5 | | | | |

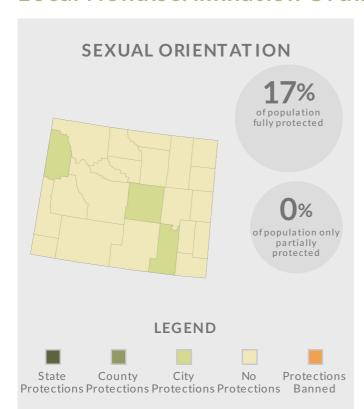
| Criminal Justice Laws and Policies | Sexual Orientation | | Gender Identity | |
|---|----------------------|-------|-----------------|-------|
| Criminal Justice Laws and Policies | Law Exists? | Tally | Law Exists? | Tally |
| Hate Crime Law Covering LGBTQ People | * | 0/1 | × | 0/1 |
| Ban on Panic Defense | * | 0/1 | × | 0/1 |
| Jury Service Nondiscrimination | * | 0/1 | 8 | 0/1 |
| Negative Law: HIV Criminalization Law | No Negative Law | 0/-1 | No Negative Law | 0/-1 |
| Negative Law: Restrictions on Drag Performances | No Negative Law 0/-1 | | No Negative Law | 0/-1 |
| Subtotal | 0/3 0/3 | | | |
| Criminal Justice Total | 0/6 | | | |

| Ability for Transgender People to Correct | Sexual Orien | tation | Gender Identity | |
|--|--------------|--------|-----------------|--------|
| Name and Gender Marker on Identity Documents | Law Exists? | Tally | Law Exists? | Tally |
| Changing Gender Marker on Driver's Licenses | - | - | 0 | 0.75/1 |
| Changing Gender Marker on Birth Certificates | - | - | 0 | 0.5/1 |
| Gender Neutral Options | | | | |
| "X" Option on Driver's Licenses | _ | _ | 8 | 0/0.5 |
| "X" Option on Birth Certificates | _ | _ | 8 | 0/0.5 |
| Name Change Process | - | _ | NEGATIVE LAW | -1/1 |
| Subtotal | - 0.25/4 | | | |
| Identity Documents Total | 0.25/4 | | | |



| Grand Totals | Sexual Orientation Policy Tally | Gender Identity Policy Tally | Overall Tally |
|---------------|------------------------------------|---------------------------------|---------------|
| Totals 2/21.5 | | -2.75/23 | -0.75/44.5 |
| Ratings | LOW | NEGATIVE | NEGATIVE |

Local Nondiscrimination Ordinances

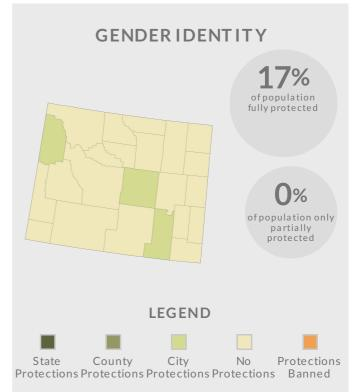


County map only shows areas with full protections for sexual orientation (i.e., discrimination prohibited in private employment, housing, and public accommodations)

CITY AND COUNTY NUMBERS:

- **0** counties out of **23** have an ordinance prohibiting discrimination based on sexual orientation in private employment, housing, and public accommodations (full protections).
- **3** cities have an ordinance prohibiting discrimination based on sexual orientation in private employment, housing, and public accommodations (full protections).
- **0** municipalities, not including those listed above, have an ordinance prohibiting discrimination based on sexual orientation in private employment, housing, or public accommodations (only partial protections). See table below.
- 17% of the state population is protected against discrimination based on sexual orientation in private employment, housing, and public accommodations (full protections).

An additional **0%** of the state population is protected against discrimination based on sexual orientation in private employment, housing, or public accommodations (only partial protections).



County map only shows areas with full protections for gender identity (i.e., discrimination prohibited in private employment, housing, and public accommodations)

CITY AND COUNTY NUMBERS:

- **0** counties out of **23** have an ordinance prohibiting discrimination based on gender identity in private employment, housing, and public accommodations (full protections).
- **3** cities have an ordinance prohibiting discrimination based on gender identity in private employment, housing, and public accommodations (full protections).
- **0** municipalities, not including those listed above, have an ordinance prohibiting discrimination based on gender identity in private employment, housing, or public accommodations (only partial protections). See table below.
- 17% of the state population is protected against discrimination based on gender identity in private employment, housing, and public accommodations (full protections).

An additional **0%** of the state population is protected against discrimination based on gender identity in private employment, housing, or public accommodations (only partial protections).

CITY AND COUNTY LISTING:

| | Fully inclusive | Local Sexua | al Orientatio | n Protections | Local Gen | derldentity | Protections |
|---------|-------------------|-------------|---------------|---------------|------------|-------------|---------------|
| | SO/GI protections | Employment | Housing | Public Accom. | Employment | Housing | Public Accom. |
| Casper | Ø | Ø | Ø | ② | ② | Ø | ② |
| Jackson | © | © | Ø | ② | ② | Ø | Ø |
| Laramie | © | ② | Ø | Ø | ② | Ø | Ø |

• Local ordinance does not provide this protection, but county/state does

- Local ordinance provides this protection

NOTE: Only jurisdictions with ordinances that prohibit discrimination in private employment are listed. Other localities may have executive orders that apply to government employees and these are not listed. The level of enforcement of these ordinances may vary by jurisdiction. This information is constantly changing, and we welcome suggestions for additions or changes. For questions regarding ordinances or any other aspect of the state profile, please contact MAP at info@mapresearch.org.

This data was collected in collaboration with the Equality Federation and Wyoming Equality and is maintained by MAP.

Local Conversion Therapy Ordinances

